A New Decision Tree Mechanism for Big Data Analytics Using C4.5

P. Anusha¹, Mr. A. Peda Gopi²

¹M. tech Scholar, Computer Science & Engineering, Vignan's Nirula Institute of Technology ²Assistant Professor, Computer Science & Engineering, Vignan's Nirula Institute of Technology

Abstract: Big data is one of the most rising tools trends that have the ability for considerably changing the way production organizations use user behavior to analyze and transform it into valuable insights. In this decision trees can be used efficiently for analyzing data. In this paper we proposed C4.5 algorithm uses information gain as splitting criteria. In this you are using un-structured data; it can understand data with categorical or numerical values. To handle non-stop values it generates threshold and then divides attributes with values above the threshold and values equal to or below the threshold. C4.5 algorithm can easily handle missing values. C4.5 is one of the most classic classification algorithms, but when it is used in mass calculations, the efficiency is very low. C4.5 is one of the most effective classification methods. This paper also gives insights into the rate of accuracy it provides when an XsA dataset contains noisy data, missing data and large amount of data.

Key words: big data, Decision tree, analysis, c4.5s, data sets

I. INTRODUCTION

Here Big information is a gathering of unstructured information that has vast volume, originates from assortment of sources like web, business associations and so on in various arrangements and comes to us with an incredible speed which makes preparing unpredictable and monotonous utilizing customary database administration instruments It can be named as a developing downpour. So the major requesting issues in enormous information preparing incorporate capacity, seek, conveyance, exchange, investigation and perception. Prior, the term 'Examination' showed the investigation of existing information to inquire about potential patterns and to dissect the impacts of specific choices or occasions that can be utilized for business knowledge to increase different significant bits of knowledge. The present greatest test is the manner by which to find all the shrouded data through the colossal measure of information gathered from a fluctuated accumulation of sources. There comes Big Data Analytics into

Picture. One of them is the client conduct investigation which is alluded as client examination. Client examination transforms enormous information into huge incentive by enabling the associations to foresee the purchaser conduct in this way enhancing their business, showcase streamlining, stock arranging, extortion identification and numerous more applications gathered from a fluctuated accumulation of sources. An extensive variety of methodologies are accessible and can be actualized however the one that emerges is the utilization of choice trees with the end goal of order that can be proficiently utilized as a part of shopper investigation. Different choice tree calculations have been produced over some stretch of time with improvement in execution and capacity to deal with different kinds of information. One of the outstanding choice tree calculation is C4.5 will be C4.5 [3-4], an expansion of fundamental ID3 choice tree calculation [5]. Client investigation is inadequate without representation of the information. Not with standing

grouping of information utilizing choice trees it is likewise essential to picture the information with the goal that associations get a visual part of the information so as to comprehend the varieties in client designs.

II. LITERATURE SURVEY

Zhu Xiaoping et. All they proposed, this article presents the essential ideas of classifier, the rule of choice tree and calculation ID3, investigations the calculation C4.5 by utilizing this calculation we have the dependable outcomes and high effectiveness. At any rate, it is demonstrated by explore informational collection that the enhanced C4.5 calculation is all around performed on the preparation speed arrange and precision. [1]Pooja Sharma et.al proposed, in this paper we are executing a proposed choice tree calculation and existing C4.5 calculation for similar investigation and to examination the execution. Web mining is additionally a piece of that sort of information mining Web methods. mining incorporates information preprocessing, design disclosure and example examination stage to process the log information. Request of breaking down and removing learning from various space databases increments. Order is a strategy to foresee the best classifier. In demonstrate manufacture strategies grouping calculation assumes a vital part [2]Amanita A Khade et.al this paper, a proposed Map Reduce usage of understood factual classifier, C4.5 choice tree calculation has been proposed. Aside from this, the framework plans to execute Customer information perception utilizing Data Driven Documents (d3.js) which enables us to construct all around modified designs. Enormous information is a standout amongst the most rising innovation slants that have the ability for altogether changing the way business associations utilize client conduct to break down and change it into significant experiences. Indeed, even choice trees can be utilized productively to analyze information. [3]Rong Cao et.al proposed, in this paper, the govern of C4.5 is enhanced by the utilization of L'Hospital Rule, which streamlines the estimation procedure and enhances the proficiency of basic

leadership calculation. While figuring the rate of data pick up, the comparative standard is utilized, which enhances the calculation a great deal? What's more, the application toward the finish of the paper demonstrates that the enhanced calculation is proficient, which is more reasonable for the utilization of a lot of information, and its productivity has been incredibly enhanced in accordance with the down to earth application.[4]Thales Sehn Korting et.al they proposed, The purpose of this article is to exhibit a compact depiction about the C4.5 computation, used to settle on Univariate Decision Trees. We moreover talk about Multivariate Decision Trees, their methodology to mastermind events using more than one quality for each center point in the tree. We attempt to discuss how they capacity, and how to execute the estimations that build such trees, including instances of Univariate and Multivariate results[5]Amrita R et.al they proposed, each association gathers a lot of information in regards to client profiles, business exchanges, showcase interests and other profitable data. Information mining scans vast stores of information for examples and conveys comes about that can be used either in a mechanized choice emotionally supportive network or surveyed by human examiners. Choice tree learning calculation has been effectively utilized as a part of master frameworks in catching information. The primary assignment performed in these frameworks is utilizing inductive techniques to the given estimations of traits of an obscure question decide proper grouping as per choice tree rules. The fundamental target of this exploration is to help up the characterization exactness and at the same time move back planning to assemble a grouping model. We intend to proceed with this examination by dissecting the information documents. We will discover why it is performing better in proposed technique.[6] Kai Han et.al This paper propose an answer for protection saving C4.5 calculation in light of secure multi-party calculation strategies, which can safely assemble a choice tree over the evenly parceled information with both discrete and consistent quality esteems. Also, we propose a protected two-party bubble sort calculation to take care of the security safeguarding sort issue in our answer. This arrangement portrays how to safely discover and figure the greatest data pick up proportion of the informational index split by a persistent quality. Additionally, a safe twoparty sort calculation is proposed to tackle the protection saving sort issue in this arrangement.[7]

III. DECISION TREE

Decision tree learning is the development of a decision tree from class-named preparing tuples. A decision tree is a stream outline like structure, where each inner (non-leaf) node indicates a test on a characteristic, each branch speaks to the result of a test, and each leaf (or terminal) hub holds a class name. The highest node in a tree is the root node. Decision tree fabricates order or relapse models as a tree structure. It separates a dataset into littler and littler subsets while in the meantime a related decision tree is incrementally created. The last outcome is a tree with decision nodes and leaf nodes.

C4.5:(successor of ID3)CART: (Classification And Regression Tree).

CHAID: (Chi-squared Automatic Interaction Detector). Performs multi-level splits when computing classification trees.

MARS: extends decision trees to handle numerical data better.

Conditional Inference Trees: Statistics-based approach that uses non-parametric tests as splitting criteria, corrected for multiple testing to avoid over fitting. This approach results in unbiased predictor selection and does not require pruning.

IV. PROPOSED METHODOLOGY

C4.5 is an improvement of IDE3 algorithm, developed by Quinlan Ross (1993). It is based on Hunt's algorithm and also like IDE3, it is serially implemented. Pruning takes place in C4.5 by replacing the internal node with a leaf node thereby reducing the error rate. Like IDE3 the data is sorted at every node of the tree in order to determine the best splitting attribute. It uses gain ratio impurity method to evaluate the splitting attribute (Quinlan, 1993). By using c4.5 algorithm we can easily handle large amount of data sets. It can easily handle missing values. Easy to implement, it can handle noise data

Entropy: A choice tree is constructed top-down information from a root hub and includes parceling in this manner information into subsets that contain occurrences with comparable qualities (homogenous).

Information gain: The data depends on the decline in entropy after a dataset is part on a trait .Construction a tree is tied in with discovering characteristic that profits the most elevated data pick up. The basic cases are the following:

All the cases from the preparation set have a place with a similar class (a tree leaf marked with that class is returned). The preparing set is void (restores a tree leaf called disappointment).

The property list is void (restores a leaf named with the most regular class or the disjunction of the considerable number of classes).

The Attribute with the most astounding enlightening increase is processed utilizing the accompanying recipes

Entropy: $E(S) = \sum_{i=1}^{n} -\Pr(C_i) *\log_2 \Pr(C_i)$

Gain: $G(S, A) = E(S) - \sum_{i=1}^{m} Pr(A_i) E(S_{A_i})$

E(S)-information entropy of S

G(S,A)-gain of S after a split on attribute A

N-nr of classes in S

Pr (C_i)-frequency of class C_i in

M-nr of values of attribute A in S

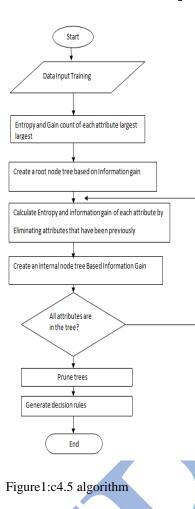
Pr (A_i)-frequency of cases that have A_i

Value in S

 $E(S_{Ai})$ -subset of S with items that have A_i value

Preliminaries of C4.5

All in all the C4.5 is utilized to fabricate decision trees select property as the root and make branches for each esteem. To choose characteristics as the root in light of the estimation of the most astounding increase of existing qualities. Equation used to figure the pickup.



Algorithm for c4.5 :

1. Start training input data set.

2. In this Entropy is calculated based on equations of all cases.

3. After that, do the calculations according to the equations Gain for each attribute?

4. From the results of the calculation the attribute with the highest gain and later become the root node will form a tree.
5. Attributes that already classify cases into one class that performed further calculations, but for the value of the class attribute is classified 2 then still need to be calculated again.
6. From these results we can illustrated interim decision tree. Data sets of IRTC Data analysis and drafting data sets using algorithm C4.5 testing the system implementation.

7. Then do the calculations again as in steps 1 through 5, to note that all cases are entered in one class and one will form the final decision tree.

V. EXPERIMENTAL EVALUATION

The IRTC data sets involved in C4.5 classification and C4.5 decision tree has 2431 data set with twenty five attributes including numeric attributes. The categorical attributes shown in the tables are considered for classification. The classifier performance is tested on 3/4th training samples from the data sets. Later, class wise and whole data sets were tested for assuring the confidence of the classifier. Here in the experiment, 2431 datasets are used in both classifiers and the performance measures considered as standard metrics-

Accuracy (ACC), Precision (PREC), Recall (REC) and F-Measure (FM). The standard metrics values of enhanced C4.5Classifier and C4.5 DTC are computed on confusion matrix predictive parameters respectively at class levels. The classifiers performance on individual class is described in table 3 and table 4. The classification C4.5 accuracies of Polymer, Ceramic and Metal classes are respectively 93.76%, 94.61%, and 93.25%, and the C4.5 Decision Tree classification accuracies of Polymer, Ceramic and Metals are respectively 93.17%, 92.04% and 90.97%.

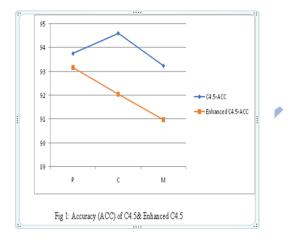


Fig 1 shows, the result of c4.5 is having more accuracy. By using enhanced c4.5 accuracy is low. Because of higher accuracy, we are implementing enhanced c4.5.

Fig 2 shows, the result of c4.5 is having more accuracy. By using enhanced c4.5 precision is decreasing condition, by using enhancedc4.5 you are getting Because of higher precision

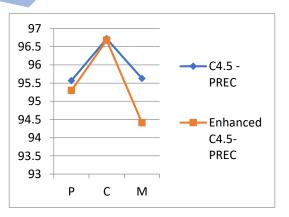
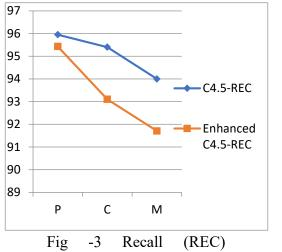


Fig -2 Precision (PREC) C4.5& Enhanced C4.5

In this fig shows the c4.5 recall rate is high, by using experiment proved that it has smallest impact on the enhanced c4.5 we can decrease the recallrate. classification accuracy, but the efficiency was increased a



C4.5&Enhanced C4.5

In	this	fig	shows	the	c4.5	recall	rate	is	high,	by	usin	g
enhanced c4.5 we can decrease the recall rate.												

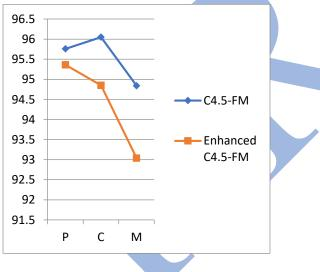


Fig -4 F-measureC4.5& Enhanced C4.5

In this F-measure c4.5 test accuracy is high, when compare to enhanced c4.5 it take less time for execution.

6. Conclusion

In this research, we proposed, a new decision tree mechanism for big data analytics using c4.5, used to handle continuous values it generates threshold and then divides attributes with values above the threshold and values equal to or below the threshold. In this C4.5algorithm can easily hold missing values. Although approximate calculation were used in the calculation of Gain-Ratio (S, A), the

experiment proved that it has smallest impact on the classification accuracy, but the efficiency was increased a lot. We can not only speed up the growing of the decision tree, but also get a better-structured decision tree. In this we have disadvantage does not work very well on a small training data set.

References

- Xiaoliang, Zhu, et al. "Research and application of the improved algorithm C4.5 on decision tree." Test and Measurement, 2009. ICTM'09. International Conference on. Vol. 2. IEEE, 2009.
- [2]. Xiaoliang, Zhu, et al. "Research and application of the improved algorithm C4.5 on decision tree." Test and Measurement, 2009. ICTM'09. International Conference on. Vol. 2. IEEE, 2009.
- [3]. Sharma¹, Pooja, and Asst Prof Rupali Bhatia. "Implementation of decision tree algorithm to analysis the performance." (2012).
- [4]. Agrawal, Amrita R. "Enhanced C4.5 Algorithm for Decision Support System."
- [5]. Liu, Dong-sheng, and Shu-jiang Fan. "A modified decision tree algorithm based on genetic algorithm for mobile user classification problem." The Scientific World Journal 2014 (2014).
- [6]. Khade, Anindita A. "Performing customer behaviour analysis using big data analytics." Procedia computer science 79 (2016): 986-992.
- [7]. [8] Cao, Rong, and Lizhen Xu. "Improved C4. 5 algorithm for the analysis of sales." Web Information Systems and Applications Conference, 2009. WISA 2009. Sixth. IEEE, 2009.
- [8]. Agrawal, Gaurav L., and Hitesh Gupta. "Optimization of C4. 5 decision tree algorithm for data mining application." International Journal of Emerging Technology and Advanced Engineering 3.3 (2013): 341-345.
- [9]. 8. Korting, Thales Sehn. "C4. 5 algorithm and multivariate decision trees." Image Processing Division, National Institute Type equation here. for Space Research–INPE Sao Jose dos Campos– SP, Brazil (2006).
- [10]. Sharma, Seema, Jitendra Agrawal, and Sanjeev Sharma. "Classification through machine learning technique: C4. 5 algorithm based on various entropies." International Journal of Computer Applications 82.16 (2013).
- [11]. Agrawal, Gaurav L., and Hitesh Gupta. "Optimization of C4. 5 decision tree algorithm for data mining application." International Journal of Emerging Technology and Advanced Engineering 3.3 (2013): 341-345.
- [12]. Korting, Thales Sehn. "C4. 5 algorithm and multivariate decision trees." Image Processing Division, National Institute for Space Research– INPE Sao Jose dos Campos–SP, Brazil (2006).
- [13]. Cintra, Marcos E., Maria C. Monard, and Heloisa A. Camargo. "A fuzzy decision tree algorithm based on c4. 5." *Mathware & Soft Computing* 20 (2013): 56-62.

- [14]. Baradwaj, Brijesh Kumar, and Saurabh Pal. "Mining educational data to analyze students' performance." *arXiv preprint arXiv:1201.3417* (2012).
- [15]. 14.Sharma, Seema, Jitendra Agrawal, and Sanjeev Sharma. "Classification through machine learning technique: C4. 5 algorithm based on various entropies." *International Journal of Computer Applications* 82.16 (2013)