Digital Image Watermarking by DWT-DCT-PBFO

Manit Kumar¹, Mohinder Paul Malhotra²

¹M.Tech Student, BIMT Panipat

²Assosiate Professor, BIMT Panipat

Abstract: This paper deals with the development of watermarking schemes for digital images stored in both, spatial and transformed domain. In this we mainly focus on the Discrete Cosine Transform (DCT) and Discrete Wavelet Transform (DWT) based development. To increase the undetectability and to increase the claim, gain of embedding algorithm is optimized with the help of bacterial foraging optimization (BFO) and particle swarm optimization (PSO) so that security is increased. For this every watermark is given a unique identification, same as the principle of Code Division Multiple Accessing (CDMA) technique. To prove its commercial usability, we take special care so that at least one attack, having huge financial implications, can be sustained due to the in-built capacity of the watermarking scheme. Apart from this, since JPEG is the most commonly used image format over WWW, we pay special attention to robustness against noise attack. We propose to increase the robustness against some attacks by pre-processing the images. In this thesis, we also present a correlation between the performance of the watermarking scheme against some attacks and the original image characteristics. All presented watermarking schemes are robust against common image manipulations and attacks.

Keywords: DWT-DCT-PBFO, Watermarking.

I. INTRODUCTION

A watermark is a recognizable image or pattern in paper that even if it extracted one may no longer use it to prove the appears as various shades of lightness/darkness when viewed ownership and copyrights. So our main idea is to find such by transmitted light (or when viewed by reflected light, a dark regions, also known as patches, in an image which are very background), caused by thickness or density variations in the paper. There are two main ways of producing watermarks in been derived from the German term, sermarke. The term is paper; the dandy roll process and complex cylinder mold actually a misnomer, in that water is not especially important process. Watermarks are often used as security features of in the creation of the mark. It was probably given because the bank notes, passports, postage stamps and other documents to marks resemble the effects of water on paper. At the prevent counterfeiting. Watermark is very useful in the examination paper because it can be used for dating, identifying sizes, mill trademarks and locations, and the visual data. The first watermarking methods were proposed quality of a paper. We are living in the era of information for digital images by Caronni in 1993. Digital watermarks where billions of bits of data is created in every fraction of a have mainly three application fields: data monitoring, second and with the advent of internet, creation and delivery of digital data (images, video and audio files, digital repositories and libraries, web publishing) has grown many fold. Since copying a digital data is very easy and fast too so, issues like, protection of rights of the content and proving the wire was thicker and hence more transparent. The ownership, arises. Digital watermarking came as a technique and a tool to overcome shortcomings of current copyright laws for digital data. The specialty of watermark is that it remains intact to the cover work even if it is copied. So to prove ownership or copyrights of data watermark is extracted and tested. It is very difficult for counterfeiters to remove or alter watermark. As such the real owner can always have his data safe and secure. Our aim is to study different watermarking techniques and all types of attack. the wavelets are discretely sampled. As with other wavelet Counterfeiters try to degrade the quality of watermarked transforms, a key advantage it has over Fourier transforms is image by attacking an image (generally attacks are scaling, temporal resolution: it captures both frequency and location compression and rotation of watermarked image). By information (location in time). The discrete wavelet transform

attacking watermarked image it becomes very difficult to recover watermark back from the watermarked image and stable and resistant to attacks. The term watermark may have beginning of 1990 the idea of digital watermarking has emerged, it embedding imperceptible information into audio copyright protection and data authentication. The art of watermarking was invented in China over one thousand years earlier. The marks were made by adding thin wire patterns to the paper moulds. The paper would be slightly thinner where meaning and purpose of the earliest watermarks are uncertain. They may have been used for practical functions such as identifying the moulds on which sheets of papers were made, or as trademarks to identify the paper maker.

II. DISCRETE WAVELET TRANSFORM

In numerical analysis and functional analysis, a discrete wavelet transform (DWT) is any wavelet transform for which

Manit Kumar al. International Journal of Recent Research Aspects ISSN: 2349-7688, Vol. 2, Issue 2, June 2015, pp. 129-136

mathematics and computer science. Most notably, it is used for signal coding, to represent a discrete signal in a more separate the image into parts (or spectral sub-bands) of redundant form, often as a preconditioning for data differing importance (with respect to the image's visual compression. Practical applications can also be found in quality). The DCT is similar to the discrete Fourier transform: signal processing of accelerations for gait analysis, in digital communications and many others. It is shown that discrete wavelet transform (discrete in scale and shift, and continuous in time) is successfully implemented as analog filter bank in biomedical signal processing for design of low-power pacemakers and also in ultra-wideband (UWB) wireless communications.

III. DISCRETE COSINE TRANSFORM

components: low frequency and high frequency. Low have been dominating the realm of optimization algorithms. frequency component contains high energy and can be Recently natural swarm inspired algorithms like Particle considered as luminance part of image whereas reflectance is Swarm Optimization (PSO), Ant Colony Optimization constituted by high frequency component as it contains the (ACO) have found their way into this domain and proved low energy. A discrete cosine transform (DCT) expresses a their effectiveness. Application of group foraging strategy of finite sequence of data points in terms of a sum of cosine a swarm of E.coli bacteria in multi-optimal function functions oscillating at different frequencies. DCTs are optimization is the key idea of the new algorithm. Bacteria important to numerous applications in science and search for nutrients in a manner to maximize energy obtained engineering, from lossy compression of audio (e.g. MP3) and per unit time. Individual bacterium also communicates with images (e.g. JPEG) (where small high-frequency components others by sending signals. A bacterium takes foraging can be discarded), to spectral methods for the numerical decisions after considering two previous factors. The process, solution of partial differential equations. The use of cosine in which a bacterium moves by taking small steps while rather than sine functions is critical for compression, since it searching for nutrients, is called chemotaxis and key idea of turns out (as described below) that fewer cosine functions are BFOA is mimicking chemotactic movement of virtual needed to approximate a typical signal), whereas for bacteria in the problem search space. Since its inception, differential equations the cosines express a particular choice BFOA has drawn the attention of researchers from diverse of boundary conditions. In particular, a DCT is a Fourier-fields of knowledge especially due to its biological related transform similar to the discrete Fourier transform motivation and graceful structure. Researchers are trying to (DFT), but using only real numbers.

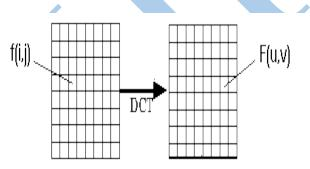


Figure 1: Discrete cosine transform

DCTs are equivalent to DFTs of roughly twice the length, operating on real data with even symmetry (since the Fourier transform of a real and even function is real and even), where in some variants the input and/or output data are shifted by half a sample. There are eight standard DCT variants, of which four are common. The most common variant of discrete cosine transform is the type-II DCT, which is often called simply "the DCT", its inverse, the typeIII DCT, is

has a huge number of applications in science, engineering, correspondingly often called simply "the inverse DCT" or "the IDCT". The discrete cosine transform (DCT) helps it transforms a signal or image from the spatial domain to the frequency domain.

IV. BACTERIAL FORAGING OPTIMISATION

Bacteria Foraging Optimization Algorithm (BFOA), is a new comer to the family of nature-inspired optimization algorithms. For over the last five decades, optimization algorithms like Genetic Algorithms (GAs), Evolutionary Programming (EP), Evolutionary Strategies (ES), which DCT breaks the image into two different frequency draw their inspiration from evolution and natural genetics, hybridize BFOA with different other algorithms in order to explore its local and global search properties separately. It has already been applied to many real world problems and proved its effectiveness over many variants of GA and PSO. During foraging of the real bacteria, locomotion is achieved by a set of tensile flagella. Flagella help an E.coli bacterium to tumble or swim, which are two basic operations performed by a bacterium at the time of foraging. When they rotate the flagella in the clockwise direction, each flagellum pulls on the cell. That results in the moving of flagella independently and finally the bacterium tumbles with lesser number of tumbling whereas in a harmful place it tumbles frequently to find a nutrient gradient. Moving the flagella in the counter clockwise direction helps the bacterium to swim at a very fast rate. In the above-mentioned algorithm the bacteria undergoes chemotaxis, where they like to move towards a nutrient gradient and avoid noxious environment.

Manit Kumar al. International Journal of Recent Research Aspects ISSN: 2349-7688, Vol. 2, Issue 2, June 2015, pp. 129-136

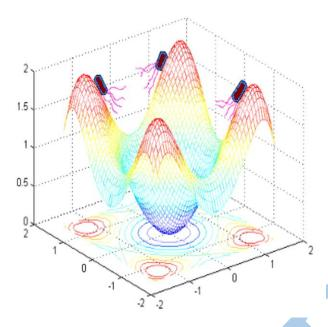


Figure2: A bacterial swarm on a multi-modal objective function surface

V. PARTICLE SWARM OPTIMISATION

Particle swarm optimization (PSO) is a population based stochastic optimization technique developed by Dr. Eberhart and Dr. Kennedy in 1995, inspired by social behavior of bird flocking or fish schooling.

PSO shares many similarities with evolutionary computation techniques such as Genetic Algorithms (GA). The system is initialized with a population of random solutions and searches for optima by updating generations. However, unlike GA, PSO has no evolution operators such as crossover and mutation. In PSO, the potential solutions, called particles, fly through the problem space by following the current optimum particles. Compared to GA, the advantages of PSO are that PSO is easy to implement and there are few parameters to adjust.

Suppose the following scenario: a group of birds are randomly searching food in an area. There is only one piece of food in the area being searched. All the birds do not know where the food is. But they know how far the food is in each iteration. So what's the best strategy to find the food? The effective one is to follow the bird which is nearest to the food. PSO learned from the scenario and used it to solve the optimization problems. In PSO, each single solution is a "bird" in the search space. We call it "particle". All of particles have fitness values which are evaluated by the fitness function to be optimized, and have velocities which direct the flying of the particles. The particles fly through the problem space by following the current optimum particles. PSO is initialized with a group of random particles (solutions) and then searches for optima by updating generations. In every iteration, each particle is updated by following two "best" values. The first one is the best solution

(fitness) it has achieved so far. (The fitness value is also stored.) This value is called pbest. Another "best" value that is tracked by the particle swarm optimizer is the best value, obtained so far by any particle in the population. This best value is a global best and called gbest. When a particle takes part of the population as its topological neighbors, the best value is a local best and is called lbest.

After finding the two best values, the particle updates its velocity and positions with following equation (a) and (b).

v[] = v[] + c1 * rand() * (pbest[] - present[]) + c2 * rand() * (gbest[] - present[]) (a)present[] = persent[] + v[] (b)

v[] is the particle velocity, persent[] is the current particle (solution). pbest[] and gbest[] are defined as stated before. rand () is a random number between (0,1). c1, c2 are learning factors. usually c1 = c2 = 2.

The pseudo code of the procedure is as follows:

Γ	For each particle
	Initialize particle
	END
	Do
	For each particle
	Calculate fitness value
	If the fitness value is better than the best fitness
	value (pBest) in history
	set current value as the new pBest
	End
	Choose the particle with the best fitness value of all
	the particles as the gBest
	For each particle
	Calculate particle velocity according equation (a)
	Update particle position according equation (b)
	End
W	hile maximum iterations or minimum error criteria is not
at	tained.

Particles' velocities on each dimension are clamped to a maximum velocity Vmax. If the sum of accelerations would cause the velocity on that dimension to exceed Vmax, which is a parameter specified by the user, then the velocity on that dimension is limited to Vmax.

VI. PROPOSED WORK

In our proposed work the message is hide in the cover image. Objective is to achieve invisible watermarking such that after embedding the message, message shouldn't be observable. The method adopted for this purpose is the combination of three methods which are used in watermarking individually. But every method has its own limitations so in our work these are combined to overcome their limitations. The method adopted here is Discrete Wavelet transform (DWT) along with Discrete cosine transform (DCT), optimized with

Manit Kumar al. International Journal of Recent Research Aspects ISSN: 2349-7688, Vol. 2, Issue 2, June 2015, pp. 129-136

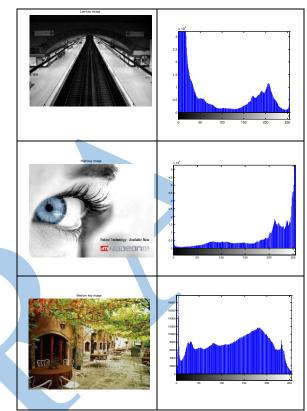
bacterial foraging optimization (BFO) and PSO. The performance criteria's for image watermarking are PSNR (Peak signal to noise ratio) value, NCC (normalized cross correlation) and IF (image fidelity). The value of PSNR and NCC must be high for good embedding of message. The embedding of message by any selected method comes with a constraint that the message should be recovered at the receiver end clearly and in that case validation can be done by the NCC as normalized cross correlation between the original message and recovered message must be high. So, a gain factor in the proposed embedding process is introduced, discussed in next section, which decides the depth of message hiding and retrieval also. But it is also required that embedding should be invisible and robust also to any type of attack or noise introduced during transmission of image. High PSNR value guarantees robustness of watermarked image. So gain factor value must be selected so that a balance between the PSNR and NCC can be managed. To set the optimum value of gain factor bacterial foraging optimization is used in our work. The PBFO as discussed in previous chapter minimize the objective function value to get the best location of E.Coli bacteria. So the task is to formulate the objective function to achieve the best gain value. For this purpose inverse of normalized cross correlation has been considered the parameter which is to be minimized. Initially random gain value is selected and that is passed to the embedding and retrieval process of message using DWT and DCT watermarking process. At the watermarked image by this process various noises like Gaussian noise, salt & pepper A comparison graph for theses is shown in figure 3 below. noise, speckle noise and Poisson noise have been added and message is recovered from these noisy images. NCC between whether it is optimized one or combination of DWT and DCT the original message and recovered from these noisy or only DWT watermarking, our proposed method gives high watermarked images have been found out. Then the inverse PSNR value. of sum of all these NCCs is considered as the objective function of PBFO. In appendix, the embedding and retrieval algorithm's flow chart is shown.

VII. RESULTS & DISCUSSION

In our work we have developed a graphical user interface (GUI) in MATLAB which provides the freedom to select any type of image and message to be hidden in to image. To prove the efficiency of proposed work we have compared the results with DWT, DWT-DCT and DWT-DT-BFO algorithm. As discussed above parameters for comparison considered here are; PSNR and NCC. We have used multiple images to check the algorithms efficiency.

The images are categorized on the basis of their threshold bins distribution as shown in table 1 below. On the basis of these images it has been checked whether watermarking algorithm is more robust for which type of image. To make this process easier we have made a graphical user interface using MATLAB. Results on the basis of PSNR, NCC and IF are tabulated for each type of image in table (a),(b), (c) for low key image, medium key and high key image.

Table1: Histogram for image categorization



Which shows that with the previous methods comparison

Table 2 (a): Parameter output of Low key image

	DWT	DWT+ DCT	DWT+D CT+BFO	DWT+DC T+PBFO
		DCI	CI+DPO	I+I DI O
PS NR	28.0 33	47.0509	48.91	54.6881
NC C	0.0018	0.0039	0.0039	0.0039
IF	-0.0242	1.0045 e-04	-6.5441e- 05	-1.7308e- 05

Manit Kumar al. International Journal of Recent Research Aspects ISSN: 2349-7688, Vol. 2, Issue 2, June 2015, pp. 129-136

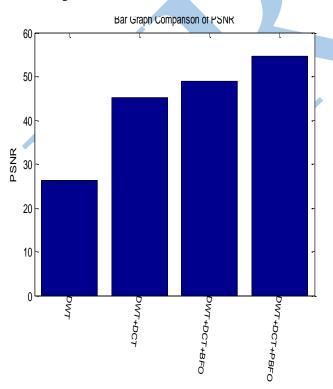
	DW	DWT+D	DWT+DCT+	DWT+DC
	Т	CT	BFO	T+PBFO
PSNR	27.26	4646.8781	48.8069	54.8870
NCC	0.00	0.0035	0.0033	0.0026
	16			
IF	-	-	-4.0665e-05	-1.0028e-
	0.02	6.3402e-		05
	70	05		

Table 2(b): Output parameters for medium key image

Table 2 [©] : Output parameters for High key imag
--

	DWT	DWT+D	DWT+DCT+	DWT+DC	
		CT	BFO	T+PBFO	
PSN	28.14	47.3896	49.2365	55.3198	
R	44				
NC	0.0019	0.0039	0.0039	0.0038	
С					
IF	-	-	1.7829e-05	-4.3933e-	
	0.0069	2.7278e-		06	
		05			

The message embedded and retrieved for low key image is shown in figure 4.



key image.

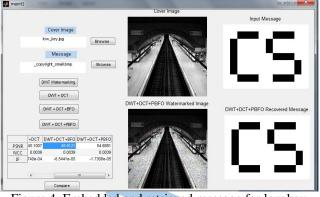


Figure 4: Embedded and retrieved message for low key image

VIII. CONCLUSION

The effectiveness of the whole scheme is proven through simulation results like 1) PSNR quality assessment objectives are achieved 2) watermarked image have very good visual quality 3) no auxiliary data is required for quality estimation (only embedded watermarks and test images are needed). In this work, a still image watermarking scheme with high robustness in the frequency domain is applied. The proposed scheme tests only image rather than audio or video. This algorithm can be used for data hiding in many applications such as authentication and copyright protection.

In this dissertation, a general coding-type framework which provides useful and constructive tools in the analysis and design of watermarking system is used. That particularly demonstrates the effectiveness of watermarking approach in achieving design objectives such as robustness, capacity, security, and implementation efficiency.

Proposed watermarking system has following advantages:

- The proposed invisible watermarking system is secure 1. as the data is stored in different segments of the images randomly. There is no static area to store data in image. In this work area will be selected dynamically by the proposed system itself.
- 2. The proposed system is efficient as message is hidden in the image that makes it more robust as proved with increase in PSNR values.
- 3. The proposed system is easy to understand with basic knowledge of the matrix system.
- Typically proposed technique is computationally 4. pricey, and unpredictable. This remains one of the major problems in the development of robust digital watermarking for digital images Even if the algorithm is know it is not easy to retrieve the data.

Table	3: PS	SNR le	evel

Image	Very	Good	Acceptable	Poor	
Quality	Good				
PSNR(dB)	>=40	35-	30-35	<30	
		40			

Figure 3: Comparison of PSNR with previous work for low From the table 3it is clear that my scheme falls in the category of 'Very Good' in the case of 1st, 2nd and 3rd embedded

Manit Kumar al. International Journal of Recent Research Aspects ISSN: 2349-7688, Vol. 2, Issue 2, June 2015, pp. 129-136

message my scheme comes in the category of 'Very Good'. Thus even many messages are embedded into an image my scheme is proven very good on PSNR basis.

REFERENCES

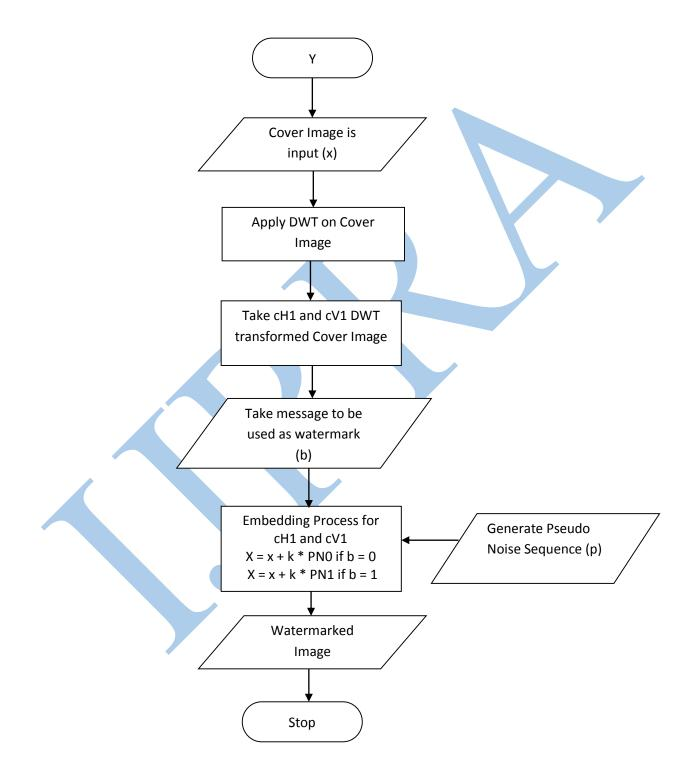
- Abdelaziz I. Hammouri, Basem Alrifai and Heba Al-Hiary," An Intelligent Watermarking Approach Based Particle Swarm Optimization in Discrete Wavelet Domain" IJCSI International Journal of Computer Science Issues, Vol. 10, Issue 2, No 1, March 2013
- [2]. Ray-Shine Run, Shi-Jinn Horng, Jui-Lin Lai, Tzong-Wang Kao, Rong-Jian Chen," An improved SVDbased watermarking technique for copyright protection" Expert Systems with Applications 39 (2012)
- [3]. Sonil Sood, Ajay Goyal," Watermarking Relational Databases using Genetic Algorithm & Bacterial Foraging Algorithm" International Journal of Information & Computation Technology, Volume 4, Number 17 (2014)
- [4]. Hsiang-Cheh Huang, Yueh-Hong Chen, Ajith Abraham," Optimized Watermarking Using Swarm-Based Bacterial Foraging" Journal of Information Hiding and Multimedia Signal Processing, Volume 1, Number 1, January 2010.
- [5]. Sonil Sood," Digital Watermarking Using Hybridization of Optimization Techniques:A Review" International Journal of Computer Science and Information Technologies, Vol. 5 (4), 2014.
- [6]. P. Surekha and S. Sumathi," Implementation Of Genetic Algorithm For A Dwt Based Image Watermarking Scheme" Ictact Journal On Soft Computing: Special Issue On Fuzzy In Industrial And Process Automation, July 2011, Volume: 02, Issue: 01.
- [7]. Zhicheng Wei, Hao Li, Jufeng Dai ,Sashuang Wang," Image Watermarking Based On Genetic Algorithm" IEEE 2006
- [8]. Mahmoud Elnajjar, A.A Zaidan, B.B Zaidan, Mohamed Elhadi M.Sharif and amdan.O.Alanazi," Optimization Digital Image Watermarking Technique for Patent Protection" Journal Of Computing, Volume 2, Issue 2, February 2010.

- [9]. Khaled Loukhaoukha," Optimal Image Watermarking Algorithm Based on LWT-SVD via Multi-objective Ant Colony Optimization" Journal of Information Hiding and Multimedia Signal Processing, Volume 2, Number 4, October 2011.
- [10]. Mona M. Soliman, Aboul Ella Hassanien, Neveen I. Ghali and Hoda M. Onsi," An adaptive Watermarking Approach for Medical Imaging Using Swarm Intelligent" International Journal of Smart Home Vol. 6, No. 1, January, 2012.
- [11].V. Aslantas," Optimal SVD based Robust Watermarking using Differential Evolution Algorithm" Proceedings of the World Congress on Engineering 2008 Vol I.
- [12].S.Veeramani, Y.Rakesh," An Optimization Technique for Image Watermarking Scheme" International Journal of Computer Trends and Technology (IJCTT) – volume 5 number 3 –Nov 2013.
- [13].Krati vyas, B.L.Pal," Proposed Method In Image Steganography To Improve Image Quality With Lsb Technique" International Journal of Advanced Research in Computer and Communication Engineering Vol. 3, Issue 1, January 2014.
- [14] Parisa Gerami, Subariah Ibrahim, Morteza Bashardoost," Least Significant Bit Image Steganography using Particle Swarm Optimization and Optical Pixel Adjustment" International Journal of Computer Applications (0975 – 8887) Volume 55– No.2, October 2012.
- [15].Navdeep Kaur," Steganography Using Particle Swarm Optimization-A Review" International Journal Of Engineering Sciences & Research Technology, November, 2013.
- [16]. Aisha Fernandes, Wilson Jeberson," A Simple Steganographic Technique with a Good Embedding Capacity" International Journal of Darshan Institute on Engineering Research and Emerging Technology Vol. 2, No. 2, 2013, pp. 56-61

Manit Kumar al. International Journal of Recent Research Aspects ISSN: 2349-7688, Vol. 2, Issue 2, June 2015, pp. 129-136

APPENDIX

Embedding Algorithm



Retrieval Process

