Analysis of Algorithm for classification of Data Using BPSO

Neetika, Gagan Kumar

Computer Science and Engineering Department, MIET College, Mohri, Kurukshetra, Haryana, India

Abstract— In data mining, K-means clustering is well known for its efficiency in clustering large data sets. The main aim in grouping data points into clusters is to lump similar items together in the same cluster such that objects lying in one cluster should be as close as possible to each other (homogeneity) and objects lying in different clusters are further apart from each other. However, there exist some flaws in classical K-means clustering algorithm. First, the algorithm is sensitive in selecting initial centroids and can be easily trapped at a local minimum with regards to the measurement (the sum of squared errors). Secondly, the KM problem in terms of finding a global minimal sum of the squared errors is NP-hard even when the number of the clusters is equal to 2 or the number of attributes for data point is 2, so finding the optimal clustering is believed to be computationally intractable. In this paper, KM clustering problem is solved by optimized KM. The proposed algorithm is named as BPSO in which the issue of how to derive an optimization model for the minimum sum of squared errors for a given data set is considered. Two evolutionary optimization algorithms BFO and PSO are combined to optimize KM algorithm to guarantee that the result of clustering is more accurate than clustering by basic KM algorithm. F-measure is used to do comparison of both basic K-means and BPSO algorithm.

Keywords— PSO (Particle Swarm Optimization), BFO (Bacterial Foraging Optimization), KDD (Knowledge Discovery in Databases), BPSO (Bacterial Particle Swarm Optimization), KM (K-Means) etc

I. INTRODUCTION

Generally, data mining is the process of analyzing data from different perspectives and summarizing it into useful information that can be used to increase revenue, cuts costs, or both or for future analysis. It allows users to analyze data from many different dimensions or angles, categorize it, and summarize the relationships identified. Technically, data mining is the process of finding correlations or patterns among dozens of fields in large relational databases. For example, a supermarket can use the data mining capacity to analyze local buying patterns. For example, it is discovered that when men buy noodles on Thursdays and Saturdays, they tend to buy tomato-ketchups on the same days. If in more analysis it is discovered that the shoppers typically do their grocery shopping on Sundays. On Thursdays, however, they only buy a few items. The retailer concluded that they purchased the beer to have it available for the upcoming weekend. The grocery chain could use this newly discovered information in various ways to increase revenue. For example, they could move the beer display closer to the diaper display. And, they could make sure beer and diapers were sold at full price on Thursdays.

Objective

Data mining plays a very important role in the analysis of diseases, buying patterns and many more, and clustering approach makes it easier to classify the similar data collected in respective groups as close as possible. Now a days, this is being done at a very large scale and has been named as big data analysis in which data size is of many terabytes. In the proposed work although such a large amount of data would not be used, yet work is performed to improve the clustering approach by using evolutionary optimization technique. Following will be the key points:

- data clustering using BFO and PSO is used with KM clustering approach.
- Medical data will be used for analysis purpose. Data will be collected from the link: ftp://ftp.ics.uci.edu./pub/machine-learning-databas
- F-measure would be the comparison parameter.

II. LITERATURE REVIEW

Nikhil Kushwaha et.al[1] proposed a GA based BF algorithm for function optimization. The performance studies on mutation, crossover, variation of step sizes, chemotactic steps, and the lifetime of the bacteria were done in the proposed method using test functions.

Tarun Kumar Sharma et.al[2] proposed ISBC, an improved ABC algorithm by embedding PSO into it. The results of experiments on a set of 6 datasets demonstrated good performance of ISBC to solve complex optimization problems when compared with two ABC-based algorithms.

Vipul Sharma et.al[3] presented an application of BFOA variants that would be useful for researchers to explore its use in other research problems.

Yang Yong[4] proposed a method based on KM clustering and genetic algorithm to effectively enhance classified performance of the minority kind of data in the imbalanced data set. KM algorithm is used to cluster and to group the minority kind of sample. Finally, KNN and SVM sorter are used to prove the validity in the simulation experiment.

Youguo Li et.al[5] combined the largest minimum distance algorithm and the traditional KM algorithm to improve KM clustering algorithm. The shortcoming of determining initial focal point of traditional algorithm can be removed by improved algorithm.

Sunita Sarkar et.al[6] described a brief survey on PSO application in data clustering. PSO has emerged as a

replacement to more conventional clustering techniques. PSO is a stochastic algorithm that mimics the capability of swarm that is both cognitive and social behavior. Data clustering with PSO algorithms showed good results in a wide variety of real-world data.

Gautam Mahapatra et.al[7] presented an alternative form of the recursive equation of Runge-Kutta method. The work showed how the bio-inspired BFOA, which is a mimicry of common type of bacteria like E. Coli, can be used to solve system of equation with rank less than or equal to n.

Hlaudi et.al[8] contributed in solving novel practical problems by the use of a hybrid system such as BFOA. The research result showed prediction accuracy of 99%.

Ibrahim M.El-Hasnony et.al[9] concerned on the most famous KM clustering approach which has some limitations such as local optimal convergence and initial point understanding. To overcome the problems of firefly, Hybrid KM with GA/PSO is proposed. The hybrid algorithm is compared with the standard GA and PSO approaches. Experimental results showed that the proposed method reduced the limitations and improved accuracy rate.

Khalid Raza et.al[10] clustered five different kinds of cancer datasets into different clusters with the help of four popularly used clustering algorithms and it was noticed that as per analysis there is no common learning algorithm that can give the best results in all types of different cancer datasets.

Poonam Sehrawat et.al[11] proposed a new efficient algorithm for mining interesting and understandable association rules in single scan without using the minimum support and the minimum confidence thresholds. The approach is implemented on Microsoft Visual Studio 4.0 to prove the practical significance of the proposed approach.

Sanjay Tiwari et.al.[12] proposed algorithm by combining distance function and genetic algorithm. It was observed that when the distance weight was modified new rules in large numbers were found. This implied that when weight is solely determined through support and confidence values, there becomes a high chance of eliminating interesting rules.

P.Kalyani et.al[13] included three main practical issues: Generating huge amounts of heterogeneous data daily, Handling noisy and incomplete data, compute intensive tasks. The data mining techniques such as Fuzzy association rules and neural network techniques are proposed.

P.Ramachandran et.al[14] used data mining technology to identify potential cancer patients. The data was clustered using KM clustering algorithm. The research helped in preventing cost and time loss by detection of a person's predisposition for cancer before going for clinical and lab tests.

Sandeep U.Mane et.al[15] presented an efficient hybrid evolutionary optimization algorithm PSO-ACO by combining PSO and ACO for optimally clustering N object into K clusters. The results showed that the proposed evolutionary optimization algorithm is robust and suitable for handing data clustering.

Amin Rostami et.al[16] proposed constraint KM Mode clustering algorithm to find the likelihood of diseases. The developed algorithm can handle both continuous and discrete data. The effectiveness was demonstrated by testing it for a real world patient data set.

Sundararajan S.et.al.[17] tested five algorithms, namely a standard KM, PSO, KM + Genetic algorithm, Hybrid approach and the Hybrid Sequential clustering algorithm, in which clusters' centers are found by swarms and further refined by KM algorithm. It was showed that the proposed clustering algorithm had better convergence to lower quantization errors, Maheshwar et.al[18] proposed a firefly based genetic algorithm where the initial population is to be selected from a pool of population that is on the basis of fire-fly algorithm. In the proposed work FAG algorithm is applied to the publically available datasets. The results obtained are very much satisfactory and competitive as compared to the basic genetic and firefly algorithm.

R.Jensi et.al[19] presented a hybrid data clustering algorithm FPAKM based on KM and Flower Pollination algorithm. The results are obtained by comparing F-measure values of the proposed algorithm with those of KM and flower pollination algorithm and from that optimal cluster centers were found for the proposed approach. In mere future, this algorithm can be applied to solve other optimization problems and in the same way other algorithms can be combined to provide desirable better results.

III. K-MEANS CLUSTERING & EVOLUTIONARY ALGORITHMS USED

3.1 K-Means Algorithm

KM clustering means classification of data into groups of objects on the basis of attributes/features into K number of groups. KM formally described by Algorithm3.1:

Algorithm 3.1: Basic K-Mean Clustering

- 1: Choose k points as initial centroid
- 2: Repeat
- 3: Assign each point to the closest cluster center.
- 4: Re compute the cluster centers of each cluster.
- 5: Until convergence criterion is met.

3.2 BFO

BFO is a nature-inspired optimization algorithm in which bacteria E. Coli searches for nutrients in order to maximize energy obtained per unit time. A step in which each bacterium searches food by taking small steps is called chemotactic. Flagella helps an E. coli bacterium to tumble or swim the two basic operations performed by a bacterium at the foraging time. Thus E. Coli searches for food can be categorized into four steps: Chemotactic, Swarming, Reproduction and Killing/Dispersion.

3.3 PSO

PSO simulates the behavior of bird flocking, each single solution called "particle" is a "bird" in the search space. A fitness function is to be optimized and all particles have fitness values and have velocities which direct the flying of the particles. The particles fly through the problem space by following the current optimum particles. PSO is initialized with a group of random particles or solutions and then searches for optima. Every particle is updated by two "best" values, pbest which is the best solution or fitness it has achieved so far and gbest is the best value obtained so far by any particle in the population. After finding the two best values, the particle updates its velocity and position by (a) and (b).

v[] = v[] + c1 * rand() * (pbest[] - present[]) + c2 * rand() * xix. End (gbest[] - present[]).....(a)

F-measure is a measure of a test's accuracy. Flow chart is shown below.

present[] = present[] + v[].....(b)

 $v[\]$ is the particle velocity, present[] is the current particle position. rand () is a random number b/w 0 and 1. c1, c2 are learning factors.

IV. PROPOSED WORK

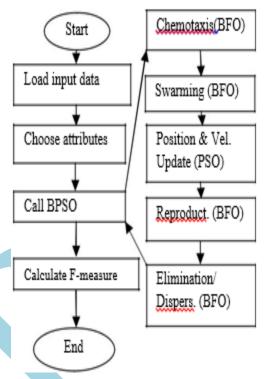
4.1 Problem Description

In this work a hybrid evolutionary optimization technique for data clustering is used which used KM objective function for data clustering. BFO and PSO are used in combination so that speed issue in global optimization algorithms and iteration jump issue in PSO can be overcome.

4.2 Proposed Algorithm

In the proposed work, random direction of bacteria is controlled by PSO. The velocity of swarm particles in PSO is continuously updated considering fitness output function of BFO until swimming step. This updated velocity as per PSO algorithm will serve as the direction of bacteria. After that reproduction and killing/dispersion steps of bacteria follow. So the position of cluster heads amongst the data is optimized so that rest data settle down near to those cluster heads and get classified. Pseudo steps of the algorithm:

- i. Load input clustering data
- ii. Find out the number of attributes in the data For ii=1: number of attributes
- iii. Inputattribute=inputdata(attributes) Choose number of cluster heads
- iv. Initialize all variables and steps in BFO and PSO optimization algorithm
- v. For 1: killing/dispersion steps For 1: reproduction steps For 1: swarming steps
- vi. For 1: chemotactic steps
- vii. Pass each initial bacteria positions to objective function Calculate the MSE using equation:
- viii. MSE = $\sum i = 1$ to K $\sum x \in c$ i dist (Ci, X) 2
- ix. Update the bacteria's positions as described in section 3.2 Call objective function again
- x. Chemotactic steps end Swarming steps end
- xi. Assign bacteria position as the current position in PSO
- xii. Take out the minimum value of the fitness function and that bacteria's position will serve as local best position of swarms Again index of minimum of fitness calculated in previous step serves the global best position for swarms
- xiii. Update the velocity of swarm particles as in section 3.3.1 Direction of bacteria=velocity of swarms
- xiv. Reproduce the bacteria Reproduction steps end
- xv. Kill the bacteria if random value if greater than probability, otherwise disperse it
- xvi. Elimination/dispersal steps end
- xvii. Assign the data of attribute to corresponding cluster which will be nearest to them
- xviii. Repeat all above steps for all attributes in the data Calculate the f-measure



V. RESULTS AND DISCUSSION

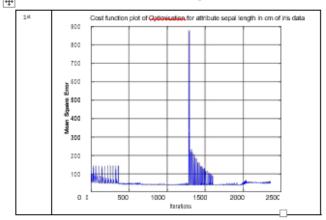
In this work the data is classified by using optimized KM clustering approach. BFO and PSO are two Evolutionary algorithms that are combined to form BPSO algorithm. The results are compared in terms of F-measure by using MATLAB tool, six datasets described in Table 5.1 have been used which are taken from ftp://ftp.ics.uci.edu./pub/machine-learning databases.

Table 5.1: Dataset Names

		Dataset	Attributes	Classes	Instances
	1	Liver	7	2	345
		disorder			
	2	Iris	4	3	150
	3	Wine	13	3	178
	4	Glass	9	6	214
	5	Thyroid	5	6	215
	6	CMC	10	3	1473

Combined results of all attributes are used to calculate the min, max, std deviation and avg of F-measure. Example of iris data with 4 attributes is shown in Table 5.2.

Table 5.2: Fitness Value Function plot for Iris Attributes



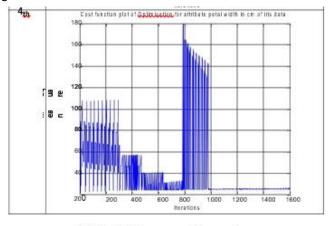
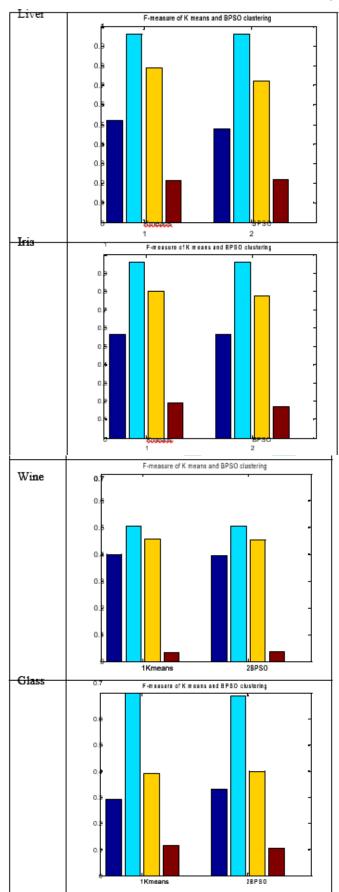


Table 5.3: F-measure Comparison

od.			ation plot of	Cottonical	on for attri	bate sepa	Heagth in	em of iris d	inte
		909-		1				4	1
		808-	_					+	-
		TOD	-		-			-	-
	Enor	600	_		_			+	_
	e na	500	_		_			1	4
		409-							
	a =	300-							
		line.		ı,					
		208	i l		ties.				
		100	Out our						_
		00	500	1000	1500		2000	2500	3000
rd	-	Cost for			Ite ratio	19.		2500 n cm of itis o	
rd					Ite ratio	19.			
rd		Cost for			Ite ratio	19.			
rd		Cost for 600			Ite ratio	19.			
rd	Emor	Cost for 600			Ite ratio	19.			
rd	Enor	500 500			Ite ratio	19.			
rd	Enor	Cost for 600			Ite ratio	19.			
rd	Bror	500 500			Ite ratio	19.			
rd	Bror	500. 400.			Ite ratio	19.			
rd	Emor	500. 400.			Ite ratio	19.			
rd	Brox	500 500 400 200			Ite ratio	19.			

۳				_		
	Data		F-meas.			
			Fmin	Fmax	Favg	Fstd
	Liver	KM	.519459	.959984	.788855	.210787
		Pro.	.474188	.959936	.724632	.217614
	Iris	KM	.566273	.959984	.798872	.189462
		Pro.	.565892	.959984	.775703	.170778
	Wine	KM	.421926	.791354	.609064	.102975
		Pro.	.436564	.764669	.589900	.095845
	Glass	KM	.292118	.698191	.389626	.114299
		Pro.	.332840	.689607	.399367	.104201
	Thyr.	KM	.705597	.813951	.749209	.041964
		Pro.	.608734	.834881	.716553	.087047
ı	CMC	KM	.395856	.503563	0.454815	.041383
		Pro.	.395856	.503725	.456368	.035027

Table 5.4: F-measure bar plots for each dataset



VI. CONCLUSION & DISCUSSION

6.1 Conclusion

In this dissertation, the problem of initializing centroids randomly by K-clustering has been solved by introducing an evolutionary clustering optimized KM technique. To optimize KM, an algorithm is proposed in which data clustering concept of K is utilized. Hybrid BFO and PSO are used. Cluster heads position optimized by BFO serves as input for particles' positions in PSO and it updates the velocity of particles as per the velocity update formula of PSO. The position of centroids is initialized randomly only but later on the position changes as per tuning method of respective optimization technique. Comparison of results with basic KM algorithm is done in terms of F-measure. Standard deviation comparison as in Figure 5.2 shows improvement.

6.2 Future Scope

There are several different ways to extend the output results. First, the current model can deal with only a simple case of basic KM clustering in which the initial centroids are chosen randomly but there can be other ways to initialize the centroids, e.g., multiple runs, hierarchical clustering, etc. It could be considered a research study in itself to find a method of choosing these points. Second, the algorithms (BFO and PSO) combined in the proposed work to optimize the basic KM can be replaced by other combination of genetic algorithms and comparison among BFO, PSO and BPSO can also be done.

ACKNOWLEDGMENT

The author would like to thank her guide for her guidance and her family for their cooperation and moral support. This would not have been possible without their proper guidance. The author is thankful to all sources of information for their help in completing research work.

REFERENCES

- Nikhil Kushwaha, Vimal Singh Bisht, Gautam Shah, "Genetic Algorithm based Bacterial Foraging Approach for Optimization", International Journal of Computer Applications (IJCA), 2012.
- [2]. Tarun Kumar Sharma, Millie Pant "Improved Swarm Bee Algorithm for Global Optimization", International Journal of Computer Applications (IJCA), International Conference on Recent Advances and Future Trends in Information Technology (iRAFIT2012).
- [3]. Vipul Sharma, S.S. Pattnaik, Tanuj Garg, "A Review of Bacterial Foraging Optimization and Its Applications", International Journal of Computer Applications (IJCA), (2012).
- [4]. Yang Yong, "The Research of Imbalanced Data Set of Sample Sampling Method Based on K-Means Cluster and Genetic Algorithm", International Conference on Future Electrical Power and Energy Systems (SciVerse ScienceDirect), 2012.
- [5]. Youguo Li, Haiyan Wu, "A Clustering Method Based on K-Means Algorithm", International Conference on Solid State Devices and Materials Science (SciVerse ScienceDirect), 2012.
- [6]. Sunita Sarkar, Arindam Roy and Bipul Shyam Purkayastha, "Application of Particle Swarm Optimization in Data Clustering: A Survey", International Journal of Computer Applications (0975– 8887) Volume 65–No.25, March 2013.
- [7]. Gautam Mahapatra, Soumya Banerjee, "A Study of Bacterial Foraging Optimization Algorithm and its Applications to Solve Simultaneous Equations", International Journal of Computer Applications (0975 – 8887) Volume 72 – No.5, May 2013.
- [8]. Hlaudi Daniel Masethe, Mosima Anna Masethe," Prediction of Heart Disease using Classification Algorithms", Proceedings of the World Congress on Engineering and Computer Science, 2014 Vol. II.

- [9]. Ibrahim M. El-Hasnony, Hazem M. El Bakry, Ahmed A. Saleh," Data Mining Techniques for Medical Applications: A Survey", Mathematical Methods in Science and Mechanics, 2014.
- [10]. Khalid Raza," Clustering analysis of cancerous microarray data", Journal of Chemical and Pharmaceutical Research, 2014.
- [11]. Poonam Sehrawat, Manju," Association Rule Mining Using Particle Swarm Optimization", International Journal of Innovations & Advancement in Computer Science, Volume 2, Issue 1 January 2014.
- [12]. Sanjay Tiwari, Mahainder Kumar Rao," Optimization In Association Rule Mining Using Distance Weight Vector And Genetic Algorithm" International Journal of Advanced Technology & Engineering Research (IJATER), Volume 4, Issue 1, Jan. 2014.
- [13]. P.Kalyani," Medical Data Set Analysis Ñ A Enhanced Clustering Approach" International Journal of Latest Research in Science and Technology, Volume 3, Issue 1: Page No.102-105 ,January-February 2014.
- [14]. P. Ramachandran, N.Girija," Early Detection and Prevention of Cancer using Data Mining Techniques", International Journal of Computer Applications, Volume 97–No.13, July 2014.
- [15]. Sandeep U. Mane, Pankaj G. Gaikwad," Hybrid Particle Swarm Optimization (HPSO) for Data Clustering",
- [16]. Amin Rostami and Maryam Lashkari, "Extended PSO Algorithm For Improvement Problems K-Means Clustering Algorithm", International Journal of Managing Information Technology (IJMIT) Vol.6, No.3, August 2014.
- [17]. Sundararajan S, Dr. Karthikeyan S," An Hybrid Technique for Data Clustering Using Genetic Algorithm with Particle Swarm Optimization", International Journal of Advanced Research in Computer Science and Software Engineering, Volume 4, Issue 12, December 2014.
- [18]. Maheshwar, keshav Kaushik, VikramArora, "A hybrid data clustering using firefly algorithm based improved genetic algorithm", Second International Symposium on Computer Vision and the Internet (Visionnet'15), (SciVerse Science Direct), 2015.
- [19]. R.Jensi and G.Wiselin Jiji," Hybrid Data Clustering Approach Using K-Means And Flower Pollination Algorithm", Advanced Computational Intelligence: An International Journal (ACII), Vol.2, No.2, April 2015.