# Life history and environmental influences on population dynamics in Indian Rural Areas

## Dr. Banshidhar Singh

#### HOD Zoology, D.C.S.K PG Collage Maunath Bhanjan Mau (U.P)

*Abstract:* The associations between human populace progression and nature have regularly been seen unthinkingly. It has turned out to be progressively evident that human populaces powerfully affect nature. However the correct connection between populace progression and the earth is unpredictable and not surely knew. This report draws from statistic and ecological writing to analyze what is thought about the relationship between populace progression and the regular habitat. This survey explains the complexities and logical specificities of populace condition connections in various areas. It investigates the courses in which demographers and other social researchers have tried to comprehend the connections among a full scope of populace flow (e.g., populace measure, development, thickness, age and sex creation, relocation, urbanization, imperative rates) and natural changes. The paper quickly audits some of the hypotheses for understanding populace and the earth and after that returns to give a cutting edge survey of concentrates that have inspected populace elements and their relationship to five ecological issue ranges. The audit finishes up by relating populace condition research to developing work on human-condition frameworks.

Keywords: environmental influences, population dynamics, Indian Rural Areas

#### I. INTRODUCTION

Population dynamics is the branch of life sciences that reviews the size and age arrangement of populaces as dynamical frameworks, and the organic and ecological procedures driving them, (for example, birth and passing rates, and by movement and displacement). Case situations are maturing populaces, populace development, or populace decay. Populace flow has customarily been the overwhelming branch of numerical science, which has a background marked by over 210 years, albeit all the more as of late the extent of scientific science has significantly extended. The main rule of populace elements is generally viewed as the exponential law of Malthus, as demonstrated by the Malthusian development display. The early period was commanded by statistic concentrates, for example, crafted by Benjamin Gompertz and Pierre Francois Verhulst in the mid nineteenth century, who refined and balanced the Malthusian statistic show.

A more broad model plan was proposed by F.J. Richards in 1959, additionally extended by Simon Hopkins, in which the models of Gompertz, Verhulst and furthermore Ludwig von Bertalanffy are secured as uncommon instances of the general plan. The Lotka– Volterra predator-prey conditions are another popular case, and also the option Arditi– Ginzburg conditions. The PC diversion SimCity and the MMORPG Ultima Online, among others, attempted to reenact some of these populace progression.

In the previous 30 years, populace elements has been supplemented by developmental diversion hypothesis, grew first by John Maynard Smith. Under these progression, developmental science ideas may take a deterministic scientific shape. Populace flow cover with another dynamic zone of research in scientific science: numerical the study of disease transmission, the investigation of irresistible malady influencing populaces. Different models of viral spread have been proposed and dissected, and give essential outcomes that might be connected to wellbeing strategy choices.

Examples of life-history covariation are additionally connected with contrasts in age-particular imperative rates. For example, early similar examinations proposed that interspecific contrasts in age-particular survival could be grouped into some unmistakable sorts (Pearl and Miner 1935), compelling the structure of life tables (Deevey 1947). These early advances prompted another examination field in transformative environment that spotlights on how age-particular variety in crucial rates influences development of life history (see surveys in Charlesworth 1994, Caswell 2001, and Rauser et al. 2009). Be that as it may, the ramifications of life history for populace elements are considerably less surely knew.

Examples of age-particular variety in essential rates influence populace progression. Near investigations have uncovered expansive interspecific contrasts in both the greatness of changeability and examples of populace variances (Pimm and Redfearn 1988; Arin<sup>°</sup>o and Pimm 1995; Sæther and Engen 2002; Sæther et al. 2002; Lande

et al. 2003). Notwithstanding, our comprehension of how fundamental species-particular life-history attributes influence this variety is restricted, on the grounds that it requires models that incorporate both deterministic changes over long stretches and stochastic effects on vacillations in populace estimate. An imperative progress in demonstrating age organized populaces was given by Leslie's (1945, 1948) presentation of network models. Transient variety in expected estimations of populace size and age conveyance in resulting eras can be figured from a projection grid whose components are age-particular estimations of generation and survival. The first detailing of the Leslie display did exclude stochasticity. Afterward, Pollard (1966) and Goodman (1967) presented statistic stochasticity in age-organized models, in which every individual's commitment to future eras is an irregular autonomous variable with an indistinguishable dispersion for every year and each age class. Lewontin and Cohen 1969) and Cohen (1977, 1979) built up another class of stochastic age-organized models that included natural stochasticity (fleeting variety in the earth influencing the entire or parts of the populace likewise) in light of the hypothesis of stochastic frameworks, in which the projection grids are some worldly succession of irregular networks with conveyances autonomous of the populace vector. This approach was additionally stretched out by Tuljapurkar (1982b, 1990), who determined a critical first request estimation for how natural stochasticity diminishes the long haul development rate of the populace. The impacts of both statistic and natural stochasticity were incorporated into models by Engen et al. (2005) of the flow of age-organized populaces utilizing a dissemination estimate that summed up the past approach of ande and Orzack (1988). Tragically, these models require assessments of a substantial number of dad rameters, truly limiting their functional appropriateness.

Notwithstanding model unpredictability, the connection between life history and variances in populace measure is confounded by age reliance in life histories, prompting different time delays in the populace flow and transient changes in age structure even with a consistent situation (Haridas and Tuljapurkar 2007). Besides, statistic and natural stochasticity will likewise cause irregular variety in age dissemination (Caswell 2001; Lande et al. 2003). In populaces in which survival and fruitfulness rates change with age, these two sorts of stochasticity create a relationship between's populace development at time and t 1 t, on the grounds that the quantity of people of age at time is needy upon the a 1 t 1 number of people of age an at time t (Coulson et al. 2001). The quality of this transient autocorrelation differs crosswise over species to an obscure degree (Caswell 2001), which entangles crossspecies near investigations of the part of ecological and statistic stochasticity on populace elements.

Here, we mean to distinguish general examples that connection life history variety and populace elements in fluctuating conditions by expelling transient autocorrelations in populace vacillations utilizing parameters that can be evaluated from individual-based statistic information. Late hypothetical advances have indicated how this can be accomplished by figuring the long-run stochastic development rate utilizing the aggregate regenerative estimation of the populace, V, as opposed to time arrangement of populace measure, N (Engen et al. 2007, 2009b). The regenerative estimation of an age class An is the commitment of people matured a to future populace sizes, in respect to the commitments from people in the other age classes (Roughgarden 1979). The aggregate regenerative estimation of the populace is the total of conceptive estimations of all people inside the populace (Engen et al. 2009b) and therefore relies upon the age structure.

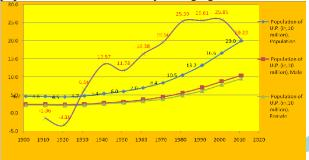
Fisher (1930) demonstrated that V develops precisely exponentially in deterministic thickness autonomous models of populace development, which is the situation for N just when the populace is at the steady age dispersion. Engen et al. (2007, 2009b) stretched out this way to deal with stochastic models, characterizing individual regenerative incentive as the stochastic commitment of a person to the aggregate conceptive estimation of the populace at whenever step. Despite the fact that vacillations in age structure can create worldly autocorrelations in yearly changes in populace measure, the aggregate conceptive esteem displays almost no autocorrelation.

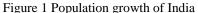
#### **II.** POPULATION DYNAMICS IN INDIA

India is a nation with immense land and normal assets, the extensive piece of which are as yet unexplored. All the more in this way, its utilization levels are low, short of what one-tenth contrasted with USA. It makes India more steady and can manage an expansive populace. In any case, the present situation demonstrates that over 70% of the Indian populace are poor and among them, 40% are exceptionally poor. This prompts the way that there exists inappropriate usage of assets and despicable dispersion of riches.

It is likewise felt that restricting the populace may likewise add to better living, to better protection of assets, and to better future. In this unique circumstance, it is important to comprehend the dynamic idea of the populace development in India. Legislature of India, in each five-year design, has been defining the objectives with respect to restricting the populace development rate however couldn't accomplish up until this point. Pattern in the general public demonstrate that as the monetary level of family builds, the family embraces to family arranging, i.e., confining the quantity of kids to not more than two. These families, brought in India working class, don't require any outer weight or battle in such manner.

Another factor that adds to the appropriation of family arranging is the instruction level, especially in ladies. Though, it is additionally watched that the general population having greater fondness toward the religious beliefs/social traditions don't receive to family arranging. The family wage chooses the instruction level among ladies and in addition the reasonableness of therapeutic offices. These, thusly, influence the conduct of the general population towards the family arranging.





In the course of recent decades, the world has encountered more fast and more broad statistic change than in some other similar period ever. The best known case of this change is the quick increment in human numbers. Total populace developed gradually from 1 billion out of 1800 to 2.5 billion of every 1950. From that point forward, development quickened and today we remain at 7.00 billion and the UN anticipates that this aggregate will develop to 9.1 billion out of 2050. The supreme additions in total populace estimate stay vast, around 75 million a year. There are additionally various other essential statistic patterns. Around the globe, ladies are having less youngsters, individuals are living longer and more beneficial lives, expanding quantities of vagrants are moving starting with one nation then onto the next, family and living courses of action are ending up progressively differing, urbanization is continuing at an extremely fast pace, and populaces are maturing. Populace patterns differ generally among districts (Population Council, 2005). For all intents and purposes all future development will happen in the creating scene, India turned out to be just the second nation, on the planet after China to have crossed the 1 billion stamp; its populace which was 1.02 billion (registration of 2001), now has a populace of 1.21 billion as per the most recent enumeration (temporary statistics information 2011) figures discharged by the home secretary and the enlistment center General of India on March 31, 2011. India's populace is currently bigger than the consolidated populace of USA, Indonesia, Brazil, Pakistan and Bangladesh, says the registration report. India's populace has been consistently expanding and with its present populace development of 20 million consistently it is relied upon to wind up noticeably the most crowded nation by the year 2050 on the planet.

The development rate of populace is credited to the characteristic increment of populace, high birth rate, decreased death rate and a section of huge scale relocation from neighboring nations.

#### III. MATHEMATICS OF POPULATION GROWTH

Populace specialists can make statistic expectations with more certainty than numerous other social researchers. A few essential realities apply to the socioeconomics of every human culture:

- Everyone who is alive one year from now will be one year more seasoned around then than s/he is today.
- Ages 15 to 49 are people's prime childbearing years, organically (in spite of the fact that asset imperatives and social and political variables shape childbearing choices uniquely in contrast to one nation to another).
- Human mortality is generally high among babies, kids, and grown-ups over age 60, and moderately low at different parts of the life cycle.

Assembling these perceptions, populace examiners can build up a sensibly exact guide of how a general public's populace measure, births, passings, and age structure are probably going to advance in the following quite a few years.

Birth and passing rates are the most vital determinants of populace development; in a few nations, net movement is additionally essential in such manner. To figure populace development rates, demographers take the contrast amongst births and passings in a given era, include the net number of transients (which for the world overall is 0), and partition that number by the aggregate populace. For instance, there are currently around 136 million births and 58 million passings overall every year, including a net of 78 million new occupants to a worldwide populace of 6.7 billion, a development rate of almost 1.2 percent.

Until the mid-nineteenth century birth rates were just marginally higher than death rates, so the human populace became gradually. The mechanical time changed many components that influenced birth and demise rates, and in doing as such, it set off a sensational extension of the total populace (Fig. 2).

How did industrialization adjust populace development rates so forcefully? One focal factor was the automation of farming, which empowered social orders to create more nourishment from accessible information sources.

(For more data about expanding horticultural profitability, see Unit 7, "Farming.") As sustenance supplies extended, normal levels of food rose, and weakness to unending and infectious illnesses declined over succeeding eras. Enhancements in restorative care and general wellbeing administrations—which occurred more in urban than in country regions—additionally helped individuals to live more, so passing rates fell. Following a very long while of

lower mortality, individuals understood that they didn't need to have such a large number of kids to accomplish their coveted family estimate, so birth rates started to fall also.

Also, wanted family measure tended to diminish. As ladies discovered numerous more chances to enter the work drive, they were less disposed to give assets to childrearing instead of paid work, and the employments they had were not helpful for having youngsters adjacent to them as they worked.

The expenses of bringing up youngsters additionally expanded, as marginally wealthier families living in urban ranges confronted higher costs for a bigger exhibit of physical and social necessities. Since death rates fall before birth rates, populace development at first accelerates (a stage in some cases alluded to as the mortality change), including an extensive associate of youngsters to society. This gathering thus will have youngsters, albeit likely less per family than their folks, and in light of the fact that this gathering of childbearingage individuals is huge, populace will keep on growing in total numbers despite the fact that on a for every capita premise birth rates will decrease-a marvel that demographers call the richness progress. Populace force (i.e., proceeded with populace development after a fall in birth rates) represents a noteworthy part of total populace development today despite the fact that the worldwide richness rate has declined from around 5 youngsters conceived per lady in 1950 to somewhat more than 2.5 of every 2006.

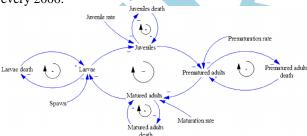


Fig. 2. Causal loop diagram of the population dynamics Created countries have gone through the statistic change, and most creating nations are eventually in the process today. Therefore, a "lump," or time of increased birth rates, era, particularly bigger than those former or tailing it, is traveling through the age structure of the populace in about all nations. These expansive accomplices make the two open doors and difficulties for society.

Extended work powers can enable countries to expand their financial yield, raising expectations for everyday comforts for everybody

#### IV. MEDIATING FACTORS

A few variables intercede the connection between human populace flow and the regular habitat. Parts of society identifying with current innovation, establishments,

approach, and culture change the courses in which statistic and ecological variables communicate.

#### Technology

Mechanical variables have dependably impacted the connection between populace progression and ecological change. At times, mechanical progressions have caused more noteworthy ecological change than statistic slants alone would have driven us to anticipate. The agrarian unrest of the seventeenth and eighteenth hundreds of years, for example, empowered statistic moves that generally couldn't have happened in light of the fact that it allowed sustenance creation adequate to encourage the world's developing populace. The mechanical changes that have most influenced ecological conditions identify with vitality utilize. Specifically, the utilization of oil. petroleum gas, and coal expanded drastically amid the twentieth century. Until around 1960, created countries were in charge of a large portion of this utilization. From that point forward, in any case, the recently creating countries have encountered expanding levels of industrialization, bringing about more noteworthy dependence upon asset concentrated and very contaminating generation forms. Clearly, enhanced vitality efficiencies could enormously reduce the ecological effects from vitality utilization in both created and creating countries ..

#### **Institutional and Policy Contexts**

Foundations and strategy reactions are critical instruments through which people respond to ecological change and, in this manner, influence ensuing natural change. These systems can work for good or sick. For instance, following the Montreal Protocol of 1987, limits were set up for outflows of chlorofluorocarbons (CFCs), which cause ozone consumption. The ozone layer shields people from the sun's high-vitality bright radiation. Because of the outflow arrangement, CFC utilization has fallen by almost 70 percent, and the ozone layer is relied upon to come back to typical by the center of this century. While statistic factors were not by any means the only ecologically ruinous powers in this case, populace estimate affected natural conditions by being a business opportunity for CFCproducing products. Individuals purchase coolers. In this occasion, in any case, it was the strategy reaction that at last characterized the connections among innovation, utilization, populace, and natural change.

In spite of the fact that arrangement activities can improve natural decay, once in a while misinformed approach may turn into an effective power behind debasement. The natural and social issues confronting the Aral Sea bowl offer one outrageous case of the impacts of arrangements with respect to asset utilize. The ocean bowl in focal Asia is shared by a few countries, essentially Uzbekistan and

Kazakhstan. Since 1960, the Aral Sea has contracted 40% and has turned out to be progressively debased. Albeit a portion of the decrease and tainting originates from common. The varieties, explore has exhibited that human powers have been the essential driver behind the natural annihilation—specifically, water system arrangements of the previous Soviet Union seem to fault. For this situation, the part of nearby populace in ecological decay was molded by approaches with respect to water utilize.

#### **Cultural Factors**

Social components can likewise assume a part in how populace flow influence the earth. As cases, social contrasts regarding utilization examples and states of mind toward untamed life and protection are probably going to influence how populaces associate with the earth. For example, one examination showed unmistakable examples with respect to states of mind, learning, and conduct toward natural life crosswise over three modern vote based systems. While Americans and Germans express wide gratefulness for an assortment of creatures, Japanese culture underlines the experience of nature in controlled, bound, and very romanticized conditions (e.g., bonsai, shake cultivating, bloom masterminding). These social varieties thus impact preservation systems, since open help for different approach mediations will reflect societal esteems.

### V. CONCLUSION

In mid-eighties we have had a move in our suspicion about HR by thinking of them as a methods as well as an end in the entire financial formative process. Appropriately, assignment of enhancing personal satisfaction as a definitive point of our formative procedure rests with the general population, especially in producing different sorts of assets as far as personal satisfaction markers and make them accessible for their own utilization, this undertaking is getting to be plainly troublesome step by step in North East district because of increment in populace. The advantages of arranged advancement in the locale have been balanced by quick populace development and just a negligible piece of the improvement contributes towards enhancing our way of life.

Our discourse on personal satisfaction in North-East India plainly uncovers a lower expectation for everyday life in the district when contrasted with the expectation for everyday comforts of the nation in general. The greater part of the pointers consolidated in the examination are populace based and along these lines, it is construed that there is a befuddle between the populace progression and the formative procedure. The expanding crisscross between these two parts in our personal satisfaction structure can be lessened by methods for appropriate

populace remedial and responsive approaches. The choices accessible are;

- To change the impression of the general population by giving instructive information sources so they will even out the apparent level of assets got with the aimed level of assets that ought to be gotten. This option manages people groups' demeanor about existence and their view of the earth where they live in.
- To give sufficient assets (as far as personal satisfaction pointers by overseeing existing asset base through economical formative process (Sharma, 1996) and socio-social framework) in order to balance saw level of assets got with the aimed level of assets.

This option manages administration of assets including HR. Stress is on improving assets in order to keep personal satisfaction at the most elevated conceivable point. This is the thing that one of the Asian tiger China has taken after Both the choices call for individuals investment. In the meantime government organizations are not free from duties. Government, both at the inside and the state level needs to pay adequate thought to the high variety in the greatness of personal satisfaction markers over the states in North-East locale while appointing need for their formative procedure. This is a slant towards value viewpoint for feasible improvement that breaks the horrendous of destitution. In the meantime the proficiency viewpoint can't be disregarded where stretch is on activation of assets by keeping up both vertical and level congruity.

Thus, a blended approach might be created to handle the circumstance by putting a keep an eye on unsustainable examples of generation and utilization and advancing personal satisfaction through socially fair, naturally feasible and monetarily effective formative process

#### **References:**

- [1]. Acreman, Michael, "Principles of Water Management for People and the Environment," in Alex de Sherbinin and Victoria Dompkin, eds., Water and Population Dynamics: Case Studies and Policy Implications, Washington, D.C.: American Association for the Advancement of Science, 1998, pp. 25–48.
- [2]. Bartlett, Jay G., D. M. Mageean, and R. J. O'Connor, "Residential Expansion as a Continental Threat to U.S. Coastal Ecosystems," Population and Environment: A Journal of Interdisciplinary Studies, Vol. 21, No. 5, May 2000, pp. 429–468.
- [3]. Begum, Selina, "Climate Change and Sea Level Rise: Its Implications in the Coastal Zone of Bangladesh," Global Change, Local Challenge, HDP Third Scientific Symposium, September 20– 22, 1995, Vol. 2, Poster Papers, Human Dimensions

Geneva, Switzerland, 1996.

- [4]. Bender, William, and Margaret Smith, "Population, Food, and Nutrition," Population Bulletin, Vol. 51, No. 4, 1997.
- [5]. Benneh, George, "Environmental Consequences of Different Patterns of Urbanization," in Population, Environment and Development: Proceedings of the United Nations Expert Group Meeting on Population, Environment and Development, New York: United Nations, 1994.
- [6]. Cramer, James C., "Population Growth and Air Quality in California," Demography, Vol. 35, No. 1, 1998, pp. 45-56.
- [7]. DasGupta, Parth S., "Population, Poverty and the Local Environment," Scientific American, Vol. 272, No. 2, February 1995, pp. 40-45.
- [8]. Hardin, Garrett, "The Tragedy of the Commons," Science, Vol. 162, No. 13, 1948, pp. 1243-1248.
- [9]. Kellert, Stephen R., "Japanese Perceptions of Wildlife," Conservation Biology, Vol. 5, No. 3, September 1991.
- [10]. Malthus, Thomas Robert, Population: The First Essay, 1798, reprint, Ann Arbor, Mich.: University of Michigan Press, 1959.
- [11]. Martens, Pim, Health and Climate Change: Modelling the Impacts of Global Warming and Ozone Depletion, London: Earthscan Publications Ltd., 1998.
- [12]. Myers, Norman, "Environmental Refugees." Population and Environment: A Journal of [24]. Rao, Interdisciplinary Studies, Vol. 19, No. 2, 1997, pp. 167-182.
- Anne R., "Demography [13]. Pebley, and the Environment," Demography, Vol. 35, No. 4, 1998, pp. 377–389.

- of Global Environmental Change Programme, [14]. Agarwal, A.R.(1992). "Growth and problems of Agriculture in North East India". NEHU journal of social sciences. Vol. X (1). Jan-March, pp.17-40.
  - [15]. Butola, (Undated). "Population Dynamics and Socio-Economic Development in North East India". Population Awarness Series V.pp 31-41.
  - [16]. Buch, M.N. (1992). "Population and Environment" in V.Gowrikar (ed.) Science and Development, Umesh Communication. Pune.
  - [17]. Bugge, M.(1975)."Hat is a Quality of life Indicator". Social Indicators Research, June
  - [18]. Chaudhury, R.K.(1996)."Agricultural Economic Development in North East; Chief Areas of Constraint and remedies". Journal of NE India Council Of Social Sciences Research, Oct. Pp.51-64
  - [19]. Das, M.M. (1995). "Environmental Degradation and Sustainable Development". North Eastern Geographer, vol.26.pp 1-4
  - [20]. Guhathakurta, S.N. (1994)."What Ails the North East, Some Issues for Re-examination". IASSI Quarterly, vol,12 January-June, pp 99-110.
  - [21]. Panda, N.M. (1988). " Emerging Trends of Population Growth in Nagaland". NEHU Journal of Social Sciences. Vol V1(1),99.55-64.
  - [22]. Pandey, M.C. (1990) "Population and population Pressure on Land" NEHU Journal of Social Sciences, Vol. VII (4), Oct-Dec.pp.13-40
  - [23]. Rai R.K. and Goel N.B. (1994) "Trend of Population Growth in Meghalaya", N.E. India council of Social Science Research.
    - J.Mohan (1995)"Whither India's Environment", Economic and Political Weekly, XXX (13) pp.677-686.